

SNAP POLLING OF MEMBERS

PHASE 5 TRACKER - AUGUST 2020



TOTAL RESPONSES FROM 16 JULY 30 JULY 2020



SMES (<250 EMPLOYEES)



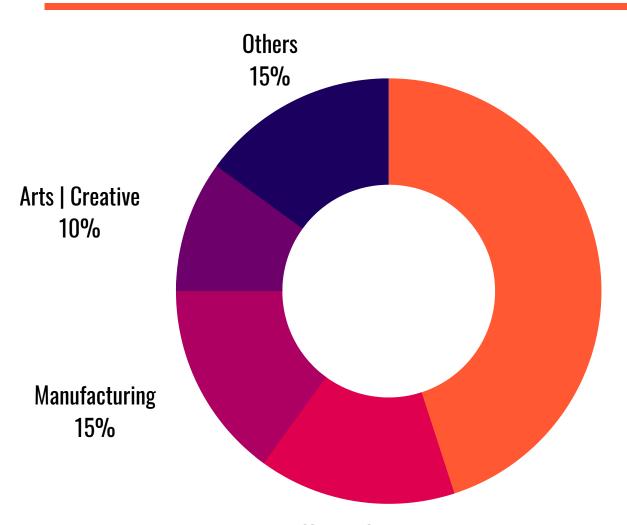
MICRO BUSINESSES (<10 **EMPLOYEES)**



SOLE TRADERS

SECTORS





Business Service 45%

Hospitality 15%

LOCATION BUSINESS IS BASED





35%



SNAP POLLING OF MEMBERS

PHASE 5 TRACKER - AUGUST 2020

CURRENT OPERATING STATUS 🥜





LESS THAN 25% OF **CAPACITY**

38%

OPERATING AT 76 TO 100% CAPACITY



OPERATING AT 26 TO 75% CAPACITY

FURLOUGH SCHEME





HAVE PLACED STAFF ON **FURLOUGH**



USING SCHEME HAVE PUT MORE THAN HALF OF STAFF ON FURLOUGH



USING SCHEME EXPECT TO **BRING AT LEAST 50%+ BACK**

REDUNDANCIES





EXPECT NO REDUNANCIES IN THE NEXT MONTH



EXPECT NO REDUNANCIES IN THE NEXT 6 MONTHS

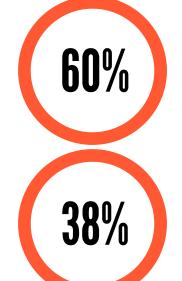


EXPECT NO REDUNANCIES IN THE NEXT 3 MONTHS



SNAP POLLING OF MEMBERS

PHASE 5 TRACKER - AUGUST 2020 FINANCIALS OVER LAST MONTH £££



HAVE LOWER CASH RESERVES

HAVE LOWER INCOME FROM SALES



HAVE LEVEL OVERHEAD BUSINESS COSTS

CASH RESERVES £££

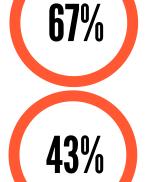


HAVE CASH RESERVES FOR NEXT 1-3 MONTHS

HAVE CASH RESERVES FOR NEXT 3-6 MONTHS

OBSTACLES IN REBUILDING BUSINESS ~





ARE MOST CONCERNED OF FURTHER LOCKDOWNS

ARE HAPPY WITH THE CAPACITY

OF PUBLIC TRANSPORT



ARE CONCERNED BY RISING BUSINESS COSTS



ARE CONCERNED BY A LACK OF CUSTOMER DEMAND



ARE CONCERNED BY BREXIT PREPARATIONS